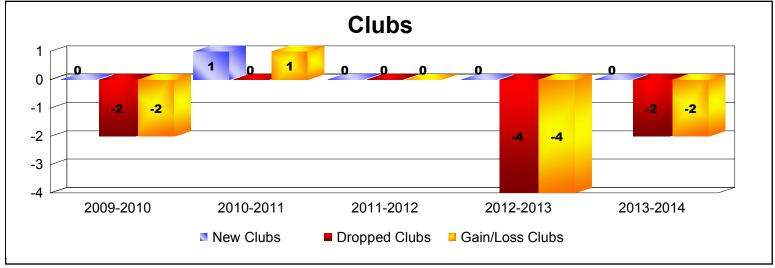
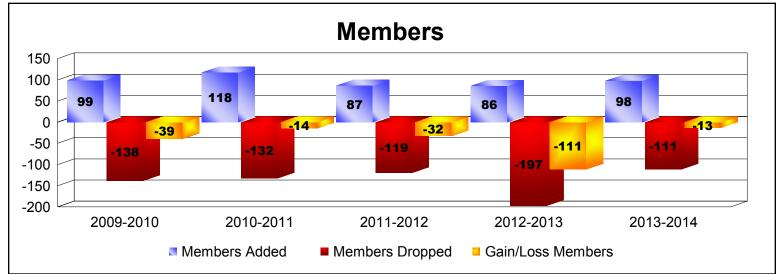
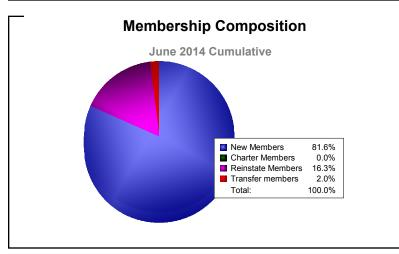
District 1 G

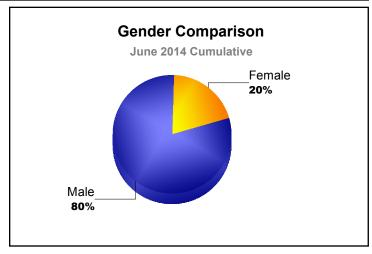
As of June 2014 Cumulative

Year	New Clubs	Dropped Clubs	Gain/ Loss Clubs	New Members	Charter Members	Reinstate Members	Transfer Members	Total Member Added	Total Members Dropped	Gain/ Loss Members
2009-2010	0	-2	-2	88	0	8	3	99	-138	-39
2010-2011	1	0	1	88	27	2	1	118	-132	-14
2011-2012	0	0	0	82	0	3	2	87	-119	-32
2012-2013	0	-4	-4	75	0	4	7	86	-197	-111
2013-2014	0	-2	-2	80	0	16	2	98	-111	-13
Average	0	-2	-1	83	5	7	3	98	-139	-42









MBR0065 Page 1 of 1 9/2/2014 12:28:10PM